

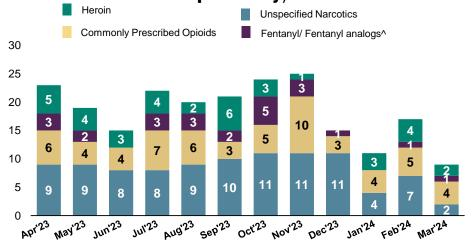
## **Randolph County**

### 2024\*YTD

38

## **OPIOID OVERDOSE EMERGENCY DEPARTMENT VISITS**

# Opioid Overdose ED Visits Last 12 Months by Drug Class: Randolph County, 2023-2024\*

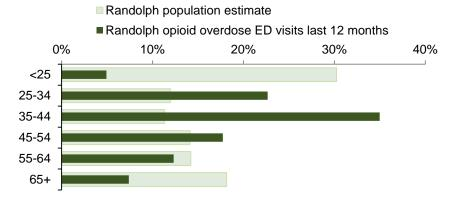


Note: ED visit data is provisional; YTD: Year to date;

For case definitions, go to

https://www.inuryfreenc.ncdhhs.gov/DataSurveillance/poisoning/SummaryTableforPoisoningDefinitions.pdf

### **Opioid Overdose ED Visits by Age Group**



Opioid Overdose ED Visits in Randolph County for 2024\* YTD

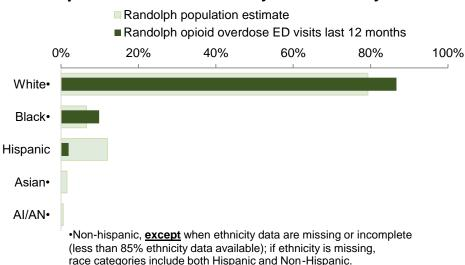
compared to

49

in Jan-Mar 2023

Source: NC DETECT: Data Source: ED; Custom Event: Overdose: Opioid Overdose V.2 (ICD-9/10-CM)

### **Opioid Overdose ED Visits by Race Ethnicity**



Note: NC DETECT is North Carolina's statewide syndromic surveillance system. There may be data quality issues affecting our counts: counties with <10 cases may not be true lack of opioid overdose cases but data quality issues; additionally, some hospitals use non-specific poisoning codes rather than specific opioid poisoning codes. For questions contact SubtanceUseData@dhhs.nc.gov

AI/AN (American Indian/ Alaskan Native).

