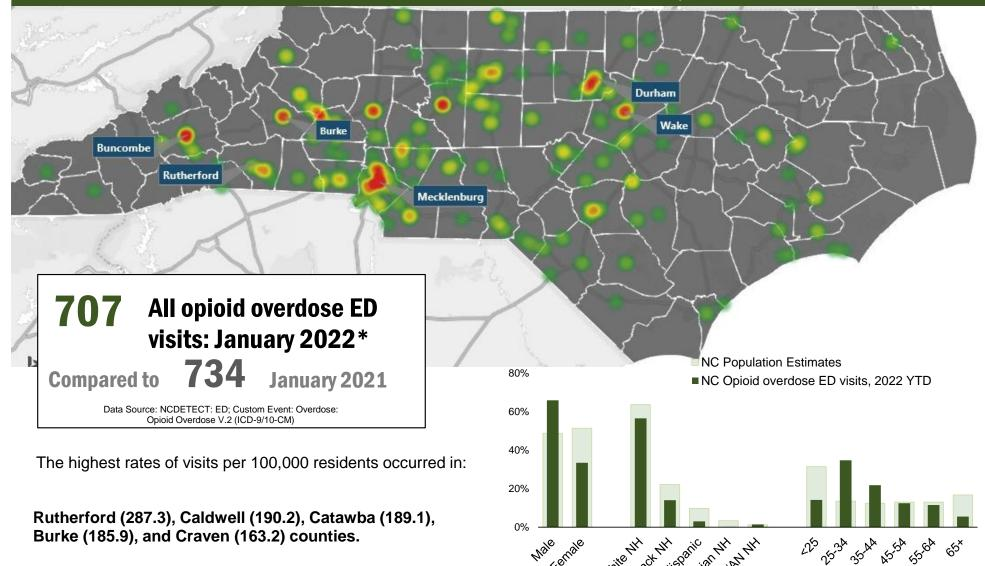
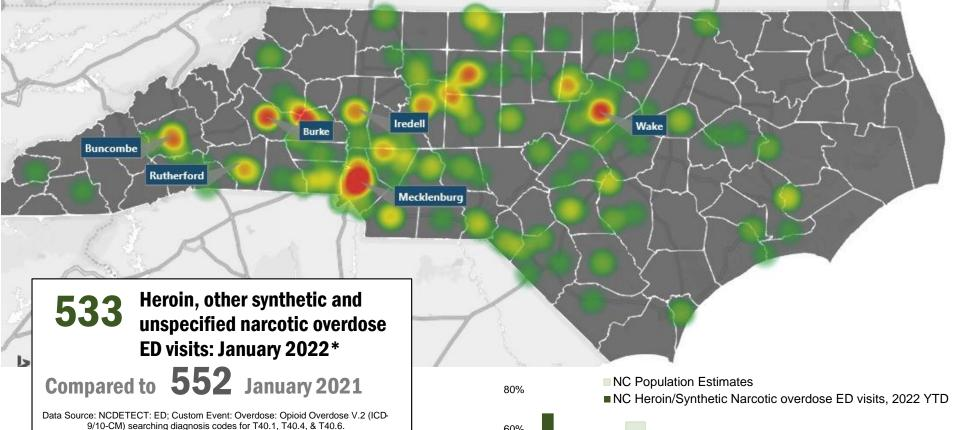
ALL OPIOID OVERDOSE ED VISITS: NORTH CAROLINA, JANUARY 2022*



Note: NH(Non Hispanic). Counts based on diagnosis (ICD-9/10-CM code) of an opioid overdose of any intent (accidental, intentional, assault, and undetermined) for North Carolina residents.*Emergency department visit data from NC DETECT are provisional and should not be considered final. There may be data quality issues affecting our counts: counties with <10 cases may not be true lack of opioid overdose cases but data quality issues; additionally, some hospitals use non-specific poisoning codes rather than specific opioid poisoning codes.

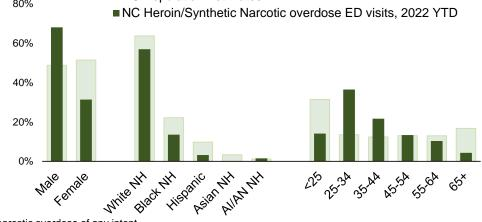


HEROIN AND OTHER SYNTHETIC/ UNSPECIFIED NARCOTIC OVERDOSE ED VISITS, JANUARY 2022*



The highest rates of visits per 100,000 residents occurred in:

Rutherford (215.5), Burke (172.6), Catawba (151.3), Rockingham (132.3), and Robeson (118.3) counties.



Note: NH(Non Hispanic). Counts based on diagnosis (ICD-9/10-CM code) of a heroin or other synthetic narcotic overdose of any intent (accidental, intentional, assault, and undetermined) for North Carolina residents. *Emergency department visit data from NC DETECT are provisional and should not be considered final. There may be data quality issues affecting our counts: counties with <10 cases may not be true lack of opioid overdose cases but data quality issues; additionally, some hospitals use non-specific poisoning codes rather than specific opioid poisoning codes.

